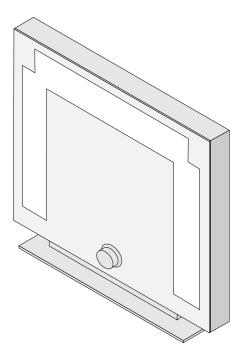


# DRY LOCATION

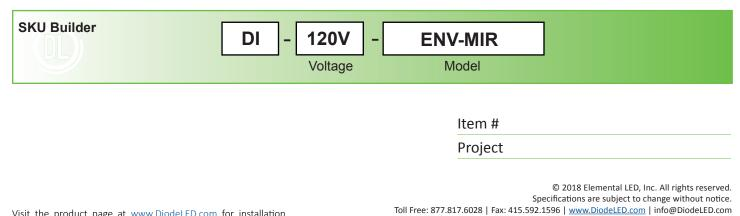
## **ENVI-LIGHT<sup>™</sup> LED Light Mirror**

### SPECIFICATION SHEET



## **SPECIFICATIONS**

Voltage	120V
Wattage	70W
Lumens	6,000 Lm
Luminous Efficacy <sup>2</sup>	~86 (Lm/W)
CCT Range	1650K to 8000K
CRI	90+
Dimensions	32.25" x 31" x 8" (L x W x D)
Weight	50 lbs. without wall mount
Dimmable	No
<b>Environment</b> <sup>3</sup>	Indoor, Dry Location
Warranty	5-Year Warranty



## **ENVI-LIGHT<sup>™</sup> LED Light Mirror**

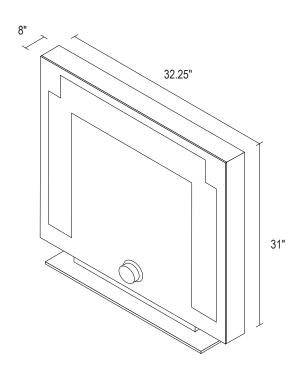
#### SPECIFICATION SHEET

## **SPECIFICATIONS**

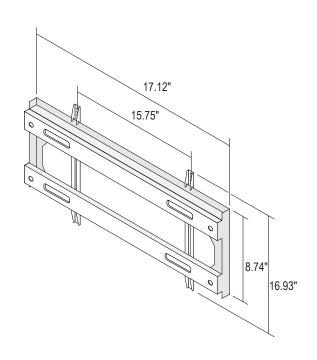
- Included Items: Wall Mount
- Ambient Temp<sup>4</sup>:-40- 104°F (-40- 40°C)

## **MECHANICAL DIAGRAMS**

## **ENVI-LIGHT**<sup>™</sup>



## WALL MOUNT (Included)



- 1. LED chips have a luminous flux range with a tolerance of +/- 5%.
- 2. Estimated efficacy value can be calculated as follows: Lumen value divided by average power consumption per foot.
- 3. Do not install in environment where LED chips are exposed to direct sunlight as damage to the phosphor will occur. NEC definition of damp location: Locations protected from weather and not subject to saturation with water or other liquids but subject to moderate degrees of moisture. Examples of such locations include partially protected areas under canopies, marquees, roofed open porches, and like locations. Interior locations subject to moderate degrees of moisture are also acceptable, such as some basements, some barns, and some cold-storage warehouses.
- 4. Do not install product in an environment that exceeds the maximum ambient temperature. Exceeding the maximum ambient temperature may damage LED chips, reduce the total lamp life, lumen output, and/or adversely impact color consistency.
- 5. Operating temperature is measured according to the minimum and maximum ambient temperature environment.



## **ENVI-LIGHT<sup>™</sup> LED Light Mirror**

#### SPECIFICATION SHEET

#### **ADDITIONAL INFORMATION**

• ENVI-LIGHT<sup>™</sup> LED Light Mirror Installation Guide

### **SAFETY / WARNINGS / DISCLOSURES**

- 1. Install in accordance with national and local electrical code regulations.
- 2. This product is intended to be installed and serviced by a qualified, licensed electrician.
- 3. Do not install in environment where LED chips are exposed to direct sunlight as damage to the phosphor will occur.
- 4. Do not install in environment where excessive heat may exist (ex. close proximity to fireplace, etc.) See Ambient Temperature ratings
- Do not modify product beyond instructions or warranty will be void.
  Actual color may vary from what is pictured on this sheet and other
- print materials due to the limitations of photographic processes.
- 7. We reserve the right to modify and improve the design of our fixtures without prior notice. We cannot guarantee to match existing installed fixtures for subsequent orders or replacements in regards to product appearance, CCT, or lumen output.

### WARRANTY

#### Limited Warranty

This product has a five (5) year limited warranty from the date of shipment. This warranty does not include the additional accessories referenced in this specification sheet. Complete warranty details for fixtures and additional accessories are available at <a href="http://www.diodeled.com/limited-warranty/">www.diodeled.com/limited-warranty/</a> within the Policies section. For warranty related questions please contact product support.

#### **Consumer's Acknowledgment**

Elemental LED, Inc. stands behind its products when they are used properly and according to our specifications. By purchasing our products, the purchaser agrees and acknowledges that lighting design, configuration and installation is a complex process, wherein seemingly minor factors or changes in layout and infield adjustments can have a significant impact on an entire system. Choosing the correct components is essential. Elemental LED is able to work with the original purchaser to make an appropriate product selection to the extent of the limited information that the customer can provide, but it is virtually impossible for Elemental LED to design a system that foresees every unknown factor. For this reason, this Warranty does not cover problems caused by improper design, configuration or installation issues. Any statement from an Elemental LED employee or agent regarding a customer's bill of goods and/or purchase order is NOT an acknowledgment that the products purchased are designed and configured correctly. The purchaser agrees and acknowledges that it is the customer's responsibility to adhere strictly to all information contained in the Product Specification Sheets.

There is often more than one way to design, configure and layout an LED lighting application properly to achieve the same lighting effect. Elemental LED strongly recommends that licensed professionals be used in the design and installation of lighting systems that include Elemental LED products. The specifications include important information that a designer and installer should carefully review and strictly follow. Qualified designers and certified and/or licensed installers, with access to the final installation environment, customer goals, and Elemental LED product specifications can make the requisite decisions appropriate for a successful finished lighting application.



© 2018 Elemental LED, Inc. All rights reserved. Specifications are subject to change without notice. Toll Free: 877.817.6028 | Fax: 415.592.1596 | www.DiodeLED.com | info@DiodeLED.com SPEC SHEET | ENVI-LIGHT™ LED Light Mirror | SS080918-2.0 | 3 OF 3